NWE-133

ELECTRIC DIALYSIS CHAIR





NWE-133

FEATURES AND HIGHLIGHTS









Technical parameters

■ Size	2000×580mm
■ Back	770×580mm
 Seat 	470×580mm
• Leg	400×540mm
■ Foot board	470×230mm
 Seat height 	550-700mm
 Armrest 	500×180mm
 Mattress thickness 	60mm
Back rest lifting	-8° - 70°
 Leg rest lifting 	-60° - 0°
Armrest swing out	0° - 270°
Voltage and frequency:	100-240 V · 50/60 Hz
 Plug as required (hospital grade) 	

Technical configuration


☑ With CPR	
☑ Hand controller	1pc
✓ Power cord	1pc
☑ 3" silent caster	1set
☑ Small dining table	1pc








SteelsBaosteel from Fortune Global 500.



11 Process epoxy painting, ASTM testing antibaterial, paint thickness 0.12mm, brightness 60°, paint can resist 50kg impact.



WeldingPanasonic Robotic ensure 360° full smooth wedlding.



Electric Motor

Linear motor, with UL/ROHS/EN standard. Noise under 50 dB, with lifetime 20,000 times movement.




Chair Cover

Optional genuine leather or supebric cover, with artisanal making, comfortable hand feeling.



Foot Board

Foot pedal connects with leg rest, adjustable, can automatic extension the chair lenghth 250mm, realize both foot step and leg support functions.



Handrail

Upgraded armrest, can be right-left, front-back adjustable. Donor can control universal position. Armrest is R120° concave curve, avoid donor's arm sliding, ensure the donor's safety and comfortable.



Table Board

Adjustable ABS tray table, with antiskid convex edge, tank for cup and cellphone. USB/5V optional. Very convenient for donor.



NUMBER WIN



+86 18021231901

- No. 35, Lehong Road · Zhangjiagang (Jiangsu) · China
- export@number-win.com
- www.number-win.com















