NW403 MANUAL BED





NW403

FEATURES AND HIGHLIGHTS











Technical parameters

 External size (LxW) 	2130x960(±20mm)
 Height adjustment 	430-640mm(±20mm)
 Mattress platform 	1950x900mm
Back-rest adjustment	0-70° (±10°)
 Knee-rest adjustment 	0-35° (±10°)
 Reverse trendelenburg 	0-12° (±2°)
 Trendelenburg 	0-12° (±2°)
 Safe working load 	200 kg

Technical configuration

☑ ABS bed ends with safe lock	1set
☑ Manual crank	4pcs
✓ 5" covered castors	4pcs
☑ 6-bar foldable side rail	1set
☑ IV pole prevision	4pcs















Design

The simple and elegant head and foot board design of the bed meets the hospital's infection control requirements and supports daily disinfection operations.




Plastic

Environmentally friendly plastic, non-toxic and odorless




Weldingl

Fully automatic robot seamless welding process, high quality welding




Painting

The bed width is 900mm, using a four-piece bed board, made of high-quality cold-rolled steel plate stamped at one time, with a thickness of 1.0mm. And also has a load-bearing capacity of 200KG.



Siderai

Equipped with sixth aluminium alloy guardrail, the design concept is a combination of aluminum alloy horizontal bars and stainless steel vertical bars, which is corrosion-resistant, has both aesthetic appeal and increased strength.



Head & foot board

Simple and elegant bed head and foot shape, easy to disassemble and install, with medical record card at the foot of the bed



Crank

It adopts an ABS rocking handle, which can be folded and hidden under the foot of the bed to avoid bumping into medical staff and attendants.



Castors

Using medical silent wheels with a diameter of 125mm, and each caster has a brake



NUMBER WIN



+86 18021231901

- No. 35, Lehong Road · Zhangjiagang (Jiangsu) · China
- export@number-win.com
- www.number-win.com















