NW201 MANUAL BED





NW201

FEATURES AND HIGHLIGHTS

Technical parameters


External size (LxWxH)	2030x960x500 mm
 Mattress platform 	1900x900 mm
 Back-rest adjustment 	0-75° (±10°)
Knee-rest adjustment	0-35° (±10°)
Safe working load	200 kgs

Technical configuration

_	Manual crank	2pcs
☑ 5	5" covered castors	4pcs
	ABS bed ends with safe lock	1set




Design Mordern design. Easy to be cleaned and installed.



Steels | Painting Baosteel from Fortune Global 500. 11 Process epoxy painting, ASTM testing antibaterial, paint thickness 0.12 mm, brightness 60°, paint can resist 50kg impact.



Head & Foot Board Mordern design. Easy to be cleaned and installed.

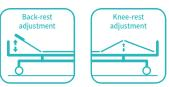


Platform Bar-type platform, smooth surface no welding scar, bearing 200KG load.



Castors 5" covered casters. TPR tire no worn out after running 30KM, save anti-winding hard shell, united forming without bolts.

Pass Dynamic test: Bearing 120kg run 30KM and pass obstacles 500 time.





NUMBER WIN



+86 18021239272

♥ No. 35, Lehong Road · Zhangjiagang (Jiangsu) · China

export@number-win.com

() www.number-win.com





As the circumstance of printing, the photos might have minor difference on color, tactile from real products. As the update of design and improvement, parameters and outlook of products might change, thanks for understanding.

General catalogue